Programmation Systèmes Cours 8 — Synchronization & File Locking

Stefano Zacchiroli zack@pps.univ-paris-diderot.fr

Laboratoire PPS, Université Paris Diderot

2012-2013

URL http://upsilon.cc/zack/teaching/1213/progsyst/ Copyright © 2011-2012 Stefano Zacchiroli License Creative Commons Attribution-ShareAlike 3.0 Unported License http://creativecommons.org/licenses/by-sa/3.0/

Stefano Zacchiroli (Paris Diderot)

IPC: file locking

2012-2013 1/45

イロト イボト イヨト イヨト

Outline



Synchronization and file locking







Stefano Zacchiroli (Paris Diderot)

IPC: file locking

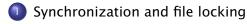
2012-2013 2 / 45

э

< ≣⇒

-

Outline



2 flock



4 POSIX locks

Stefano Zacchiroli (Paris Diderot)

IPC: file locking

2012-2013 3 / 45

э

<ロト <回ト < 注ト < 注ト

Process synchronization

Consider again the distributed scheme to assign unique sequential identifiers.

- we store the global counter in a shared file
- each process accesses it as follows:
 - read current sequence number (n) from file
 - use sequence number n
 - Write n + 1 back to file

Process synchronization

Consider again the distributed scheme to assign unique sequential identifiers.

- we store the global counter in a shared file
- each process accesses it as follows:
 - read current sequence number (n) from file
 - 2 use sequence number n
 - Write n + 1 back to file

Without synchronization the following might happen:

- process A: read sequence number (obtains n)
- process B: read sequence number (obtains n)
- process A: use sequence number n
- process A: write n + 1 back to file
- process B: use sequence number n
- **o** process B: write n + 1 back to file

2012-2013 4 / 45

FAIL.

File locking

File locking is one of the simplest ways to perform synchronization among cooperating processes. With file locking, each process:

- place a lock on the file
- executes its critical section
 - e.g. read sequence number n, use it, write n + 1 back
- remove the lock

The kernel maintains internal locks associated with files on the filesystem and guarantees that only one process at a time can get a file lock (and therefore be in the critical section).

The rationale for associating locks with files is that synchronization is often used in conjunction with file I/O, on shared files.

• file locks can also be used for general process synchronization, given its simplicity and the pervasiveness of filesystem on UNIX

・ロト ・ 同ト ・ ヨト ・ ヨト

Advisory vs mandatory locking

We speak about mandatory locking when the locking system forbids a process to perform I/O, unless it has obtained a specific file lock.

We speak about advisory locking when acquiring locks before proceeding into the critical section is a convention agreed upon by cooperating processes, i.e.:

- acquiring the lock by multiple processes is prevented
- performing I/O ignoring the lock is not

Traditionally, the most common kind of file locking on UNIX is advisory locking.

- 日本 - 4 日本 - 4 日本 - 日本

File locking APIs

There are mainly 2 APIs for placing file locks on UNIX:

- flock, which places locks on entire files
- fcntl (AKA POSIX locks), which can be used to place locks on file regions
 - fcntl offers a superset of flock's features, but it's also plagued by important design flaws...

Pick one, preferably flock. Do not mix the two!

History

- in early UNIX system there was no support for file locking; that made impossible to build safe database systems on UNIX
- flock originated on BSD circa 1980. Nowadays, it is often used for general process synchronization (when filesystem speed is not a bottleneck)
- fcntl-based locking descends from System V circa 1984 and is nowadays a relatively popular API
- POSIX.1 chose to standardize the fcnt1 API. (B) (B) (C)

Stefano Zacchiroli (Paris Diderot)

IPC: file locking

2012-2013 7 / 45

Outline



Synchronization and file locking







Stefano Zacchiroli (Paris Diderot)

IPC: file locking

2012-2013 8 / 45

э

<ロト <回ト < 注ト < 注ト

flock

#include <sys/file.h>

```
int flock(int fd, int operation);
```

Returns: 0 if OK, -1 on error

• fd is a file descriptor referencing an open file

• operation is an OR of the following flags:

| flag | meaning |
|---------|----------------------------------|
| LOCK_SH | place a shared lock |
| LOCK_EX | place an exclusive lock |
| LOCK_UN | unlock instead of locking |
| LOCK_NB | make a non-blocking lock request |

Locks are requested on *open* files. Hence, to lock a file a process should have the permissions needed to open it. Other than that, read/write/exec permissions are irrelevant.

Stefano Zacchiroli (Paris Diderot)

IPC: file locking

flock semantics

At any time, a process can hold 0 or 1 locks on an open file.

Lock kinds. Two *alternative* kinds of locks are supported:

- a shared lock (AKA "read lock") can be hold by several processes at a time — LOCK_SH
- an exclusive lock (AKA "write lock") can be hold by only one process at a time and also inhibits the presence of shared locks
 — LOCK_EX

Table: compatibility matrix of the different types of locks

| Proc | ess A | Process B | | | |
|------------------------------------|-------|-------------------|-------------|-------------|---|
| | | LOCK_SH | LOCK_EX | | |
| LOC | CK_SH | yes | no | | |
| LOCK_EX | | no | no | | |
| | | | · • • • • • | → E > < E > | 1 |
| Stefano Zacchiroli (Paris Diderot) | | IPC: file locking | | 2012-2013 | 1 |

10/45

flock semantics (cont.)

At any time, a process can hold 0 or 1 locks on an open file.

Blocking behavior. If the request lock cannot be granted, the process will block. Unblocking will happen as soon as the lock can be granted, atomically with the grant. To avoid blocking, the flag LOCK_NB can be used. In that case, instead of blocking, flock will fail with errno set to EWOULDBLOCK.

Unlock. To release the currently held lock, the flag LOCK_UN can be used. Locks are also automatically released upon close.

Stefano Zacchiroli (Paris Diderot)

IPC: file locking

2012-2013

10/45

flock — example

```
#include <errno.h>
#include <stdio.h>
#include <string.h>
#include <sys/file.h>
#include <unistd.h>
#include "helpers.h"
#define LOCK PATH
                        "my-lock"
int main(int argc, char **argv) {
        int fd, lock;
        if (argc < 2 || strlen(argv[1]) < 1) {
                printf("Usage: ./flock ( x \mid s ) [ n ]\n");
                exit(EXIT_FAILURE);
        lock = (argv[1][0] == 'x') ? LOCK_EX : LOCK_SH;
        if (argc >= 3 && strlen(argv[2]) >= 1 && argv[2][0] == 'n')
                lock |= LOCK NB:
                                             ▲ロ▶ ▲周▶ ▲ヨ▶ ▲ヨ▶ ヨー の々で
```

Stefano Zacchiroli (Paris Diderot)

2012-2013 11/45

flock — example (cont.)

```
if ((fd = open(LOCK_PATH, O_RDONLY)) < 0)
                err_sys("open error");
        if (flock(fd, lock) < 0) {
                if (errno == EWOULDBLOCK)
                         err_sys("already locked");
                else
                         err_sys("flock error (acquire)");
        }
        printf("lock acquired, sleeping...\n");
        sleep(8);
        if (flock(fd, LOCK_UN) < 0)</pre>
                err_sys("flock error (release)");
        exit(EXIT_SUCCESS);
} /* flock.c */
```

2012-2013 11 / 45

A 3 3

flock — example (cont.)

Demo

Stefano Zacchiroli (Paris Diderot)

IPC: file locking

2012-2013 11 / 45

≪ ≣⇒

Image: A matrix

flock context

From flock(2):

Locks created by flock() are associated with an open file table entry. This means that duplicate file descriptors (created by, for example, fork or dup) refer to the same lock, and this lock may be modified or released using any of these descriptors.

[...]

If a process uses open (or similar) to obtain more than one descriptor for the same file, these descriptors are treated independently by flock. An attempt to lock the file using one of these file descriptors may be denied by a lock that the calling process has already placed via another descriptor.

2012-2013 12 / 45

イロト 不得 トイヨト イヨト

flock context (cont.)

Let's unravel that...

Obtained file locks are stored by the kernel in the table of open files

- they are neither stored in the file descriptor itself nor stored in filesystem i-nodes
- ... but different locks referring to the same file are considered as a whole!

These choices have important consequences on flock inheritance:

- upon FD duplication (dup/dup2), locks are inherited by the new file descriptors
- upon fork, we know that the entry in the table of open files is shared; therefore, locks are preserved as well
- upon exec, open files are left untouched; once more, locks are preserved

3

イロト 不得 トイヨト イヨト

flock inheritance gotchas

flock context can result in surprising behavior, if we're not careful. Here are some common "gotchas".¹

```
fd1 = open("foo.txt", O_RDWR);
flock(fd1, LOCK_EX);
fd2 = dup(fd);
flock(fd2, LOCK_UN);
/* is "foo.txt" locked now? */
```

Stefano Zacchiroli (Paris Diderot)

IPC: file locking

2012-2013

13/45

flock inheritance gotchas

flock context can result in surprising behavior, if we're not careful. Here are some common "gotchas".¹

```
fd1 = open("foo.txt", O_RDWR);
flock(fd1, LOCK_EX);
fd2 = dup(fd);
flock(fd2, LOCK_UN);
/* is "foo.txt" locked now? */
```

- there is only one lock, stored in the open file table entry pointed by both fd1 and fd2
- it will be released by LOCK_UN

| ¹ BSD / Linux b | behavior |
|----------------------------|----------|
|----------------------------|----------|

A 3 >

```
fd1 = open("foo.txt", O_RDWR);
fd2 = open("foo.txt", O_RDWR);
flock(fd1, LOCK_EX);
flock(fd2, LOCK_EX);
/* is "foo.txt" locked now? */
```

2012-2013 14 / 45

-

医下颌 医下口

```
fd1 = open("foo.txt", O_RDWR);
fd2 = open("foo.txt", O_RDWR);
flock(fd1, LOCK_EX);
flock(fd2, LOCK_EX);
/* is "foo.txt" locked now? */
```

- there are two different locks, as separate open create separate entries in the open file table (possibly for the same file)
- ... but flock consider all entries before granting locks!
- the 2nd flock will block (forever...) as we are trying to acquire 2 *different* exclusive locks on the same file

Warning

A process can lock himself out of a flock lock, if not careful.

Stefano Zacchiroli (Paris Diderot)

IPC: file locking

イロト 不得 トイヨト イヨト

2012-2013

= nac

14/45

```
fd = open("foo.txt", O_RDWR);
flock(fd, LOCK_EX);
if (fork() == 0)
            flock(fd, LOCK_UN);
/* is "foo.txt" locked for the parent? */
/* is "foo.txt" locked for the child? */
```

```
fd = open("foo.txt", O_RDWR);
flock(fd, LOCK_EX);
if (fork() == 0)
        flock(fd, LOCK_UN);
/* is "foo.txt" locked for the parent? */
/* is "foo.txt" locked for the child? */
```

- there is only one lock, inherited through fork
- upon LOCK_UN, the child will release the lock for both himself and the parent

This is actually useful: it allows to transfer a lock from parent to child without race conditions and without having to use explicit synchronization. To do so, after fork the parent should close its file descriptor, leaving the child in control of the lock.

Stefano Zacchiroli (Paris Diderot)

IPC: file locking

2012-2013 15 / 45

・ロト ・ (四ト ・ ヨト ・ ヨト - ヨー

flock suffers from a number of limitations, that have been used as justifications to standardize on fcntl:

- granularity: only entire files can be locked
 - fine when files are used only as rendez-vous points for synchronizing access to something else
 - but important limitation when synchronizing for shared file I/O
- flock can only do advisory locking
- the implementations of relevant file systems (e.g. NFS) do not support flock locks
 - e.g. in Linux's NFS, support for flock locks is available only since version 2.6.12

(日)

Outline



2 flock



4 POSIX locks

Stefano Zacchiroli (Paris Diderot)

IPC: file locking

2012-2013 17/45

ヘロト ヘ回ト ヘヨト ヘヨト

Interlude: one syscall to rule them all

Many of the system calls we have seen manipulate FDs for specific purposes. That API model is "1 action \leftrightarrow 1 syscall".

An alternative model is "many actions $\leftrightarrow 1$ syscall", i.e. use a single syscall with a command argument used as a dispatcher for several actions. *Restricted* examples of this are:

- Iseek's whence argument
- signal's handler argument
- flock's operation argument

trade off: API size ↔ API complexity

Dispatcher syscalls tend to the right in the above trade-off:

- pro less clutter in the API namespace
- pro easier to extend without breaking ABI compatibility
- cons diminished code-and API doc.-readability

cons harder to detect type error (as in "typed prog. languages")

Interlude: fcnt1

fcntl is a dispatcher syscall for a wide range of FD manipulations:

- o duplication
- flags (e.g. close on exec)
- Iocking
- request signal notifications

#include <unistd.h>
#include <fcntl.h>

int fcntl(int fd, int cmd, ... /* arg */); Returns: depends on cmd; often: 0 if OK, -1 on error

- fd is the FD that will be acted upon
- cmd is the desired action (the dispatcher argument)
- /* arg */ is a variable list of arguments, depending on cmd

The portability of fcntl varies from command to command (this is possible "thanks" to the extensibility of dispatcher syscalls)

Stefano Zacchiroli (Paris Diderot)

IPC: file locking

Interlude: fcntl — example (dup)

```
#include <fcntl.h>
#include <unistd.h>
#include "helpers.h"
#define HELLO "Hello."
#define WORLD "World!\n"
int main(void) {
        int fd:
        if ((fd = fcntl(STDOUT_FILENO, F_DUPFD, 0)) < 0)
                err_sys("fcntl error");
        if (write(fd, HELLO, 7) != 7
            || write (STDOUT_FILENO, WORLD, 7) != 7)
                err_sys("write error");
        exit(EXIT_SUCCESS);
} /* fcntl-dup.c */
$ ./fcntl-dup
Hello, World!
$
```

2012-2013 20 / 45

◆□▶ ◆□▶ ▲目▶ ▲目▶ 目 うのの

Interlude: fcnt1 — close-on-exec

Associated to each entry in the table of open files, the kernel keeps a list of file descriptor boolean flags. One such flag² is close-on-exec. It states whether the file descriptor should be closed upon exec or not (the default).

fcntl operations F_GETFD (get) and F_SETFD are used to get/set the flags. The close-on-exec bit corresponds to the FD_CLOEXEC constant.

- for F_GETFD the return value is the current file descriptor flags on success; -1 otherwise
- for F_SETFD the return value is 0 on success, -1 otherwise

² in fact, the only one defined Stefano Zacchiroli (Paris Diderot)

化白豆 化硼医化合豆医化豆医

Interlude: fcnt1 — example (close-on-exec)

```
#include <fcntl.h>
#include <unistd.h>
#include "helpers.h"
int main(void) {
        pid_t pid;
        int fdflags;
        if ((pid = fork()) < 0) err_sys("fork error");</pre>
        else if (pid == 0) { /* 1st child */
                system("echo '1: Hello, World!'");
                 exit(EXIT_SUCCESS);
        fdflags = fcntl(STDOUT_FILENO, F_GETFD);
        fdflags |= FD_CLOEXEC;
        if (fcntl(STDOUT_FILENO, F_SETFD, fdflags) < 0)
                 err_sys("fcntl error");
        if ((pid = fork()) < 0) err_sys("fork error");</pre>
        else if (pid == 0) { /* 2nd child */
                 system("echo '2: Hello, World!'");
                 exit(EXIT_SUCCESS);
        sleep(1);
        exit(EXIT_SUCCESS);
} /* fcntl-cloexec.c */
                                                   ▲ロ▶ ▲周▶ ▲ヨ▶ ▲ヨ▶ ヨー の々で
Stefano Zacchiroli (Paris Diderot)
                                 IPC: file locking
                                                               2012-2013
```

22 / 45

Interlude: fcnt1 — example (close-on-exec)

Demo

Notes:

- assumption: system is implemented in terms of exec
 - safe assumption on UNIX systems
- the 2nd child does not print anything on STDOUT, as it's been closed upon exec

Outline









Stefano Zacchiroli (Paris Diderot)

IPC: file locking

2012-2013 23 / 45

ヘロト ヘ回ト ヘヨト ヘヨト

POSIX locks

Contrary to what happens with flock, where locks are global, with fcntl processes can place locks on byte ranges of an open file, referenced by a FD.

Two kinds of locks are supported: write locks (equivalent to flock's LOCK_EX) and read locks (eq. to LOCK_SH).

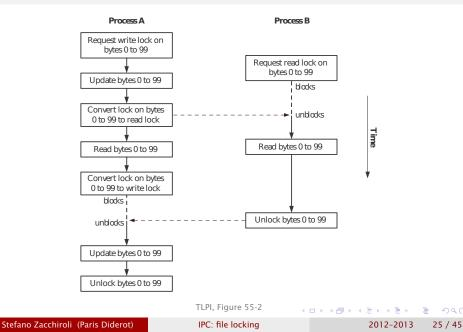
POSIX locking is often also called record locking, but that is a misnomer:

- the name is meaningful on OS where the conceptual model of files is record-driven, i.e. a file is a list of records
- that is not the case on UNIX, where files are byte streams, i.e. list of bytes

POSIX locking is also called fcntl locking, from the syscall.

イロト 不得 トイヨト イヨト

POSIX locking — sample usage



POSIX locking — model

With flock, we saw that each process can hold 0 or 1 locks on each of its entries in the open file table, no matter the lock kind. With fcntl the principle remains, but the granularity is the byte range, sized from 1 byte to the entire file.

- locks are requested/released on byte ranges
- conceptually, locks "distribute" to each byte of the locked ranges
 - on any byte of an open file, a process can hold zero or one lock (no matter the lock kind)



Figure: two ranges locked: one with a read lock (bytes 21–25), the other with a write lock (bytes 29–30)

2012-2013 26 / 45

-

イロト 不得 トイヨト イヨト

POSIX locking — model (cont.)

Internally, the kernel represents fcntl locks as ranges, to minimize the size of the representation.

Automatic split and merge of ranges is performed when needed.

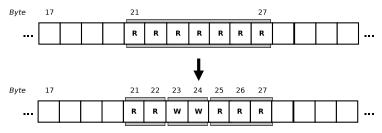


Figure: taking a write lock in between a previously read-lock-ed range

A (Linux-specific) peek on the internal kernel representation can be obtained by looking at /proc/locks:

POSIX locking — permissions

In some sense, with flock locks the file is a *rendez-vous* point among processes for synchronization purposes:

- the content of the file does not necessarily matter
- even though it *might* happen that the shared resource, that processes want to access, is that very same file

With POSIX locks the file content is much more important: *parts* of it are now used as rendez-vous point.

Coherently with this intuition, permissions are more fine grained with fcntl locks:

- to be able to put a read lock, a process needs read permission from a file
- to be able to put a write lock, a process needs write permission to a file

▲ロ ▶ ▲周 ▶ ▲ ヨ ▶ ▲ ヨ ▶ → 目 → の Q (>

POSIX locking — ranges

Ranges for fcntl are specified by providing:

- range starting point (absolute position in bytes, inclusive)
- 2 range length (in bytes)

Starting point is specified as in lseek, i.e. by providing an offset and a whence argument:

- SEEK_SET, for absolute offsets from the beginning of the file
- SEEK_CUR, for relative offsets to the current file offset
- SEEK_END, for relative (negative) offsets from end of file

POSIX locking — ranges

Ranges for fcntl are specified by providing:

- range starting point (absolute position in bytes, inclusive)
- 2 range length (in bytes)

Starting point is specified as in lseek, i.e. by providing an offset and a whence argument:

- SEEK_SET, for absolute offsets from the beginning of the file
- SEEK_CUR, for relative offsets to the current file offset
- SEEK_END, for relative (negative) offsets from end of file

It is allowed to lock bytes which are past EOF. But there is no guarantee that will be enough, as the file could grow more. "EOF-sticky" ranges can be specifying with a length of 0 bytes. Such ranges will always extend to EOF, no matter the file growth.

flock can be emulated using the $\langle 0,0\rangle$ range

イロト 人間 ト イヨト イヨト

POSIX locking — invocation

fcntl can be used to request POSIX locking as follows:

#include <unistd.h>
#include <fcntl.h>

int fcntl(int fd, int cmd, struct flock *flock);

Returns: 0 if OK, -1 on error

where cmd is one of F_SETLK, F_SETLKW, F_GETLK. The flock structure is used to specify range, lock type, as well as a value-return argument:

```
struct flock {
    short l_type; /* lock type */
    short l_whence; /* how to interpret l_start */
    off_t l_start; /* range start */
    off_t l_len; /* range length */
    pid_t l_pid; /* who holds the lock (for F_GETLK) */
}
```

POSIX locking — modify locks

Two cmd values are used to acquire locks:

F_SETLK acquire or release a lock on the given range, depending on l_type

| l_type | action |
|---------|----------------------|
| | acquire a read lock |
| F_WRLCK | acquire a write lock |
| F_UNLCK | release a lock |

if *any* incompatible lock is held by other processes, fcntl will fail with errno set to either EAGAIN or EACCESS

F_SETLKW same as above, but with blocking behavior, fcnt1 will block until the lock can be granted

Note: semantics is all or nothing, an incompatible lock on a single byte of the requested range will trigger failure.

Stefano Zacchiroli (Paris Diderot)

IPC: file locking

2012-2013 31 / 45

3 N 4 3 N

POSIX locking — check for locks

With the F_GETLK command we can check if it would be possible to acquire a lock—of the given kind, on the given range.

For F_GETLK the flock structure is used as a value-return argument

- 1_type will be F_UNLCK if the lock would have been permitted
- otherwise, information about one of those ranges will be returned, in particular
 - I_pid: PID of the process holding the lock
 - 1_type: kind of lock that is blocking us
 - range in l_start and l_len, with l_whence always set to SEEK_SET

Any common combination of F_GETLK with F_SETLK(W) is subject to race conditions, as in between the two the lock situation might change.

Stefano Zacchiroli (Paris Diderot)

IPC: file locking

2012-2013 32 / 45

イロト 不得 と イヨト イヨト

As an example of POSIX locking, we fix the race condition in our distributed scheme to assign sequential unique identifiers (dropping mmap, as an unrelated change).

To request an identifier each client will:

- open a well-known file
- write-lock the part of it that contains the counter
- read the counter
- update the counter
- release the lock

(why here?)

33 / 45

2012-2013

Stefano Zacchiroli (Paris Diderot)

IPC: file locking

POSIX locking — example (cont.)

We use a (non-portable) record-oriented format defined as follows:

- beginning of file
- 2 magic number 42 (written as the C string "42\0")
- onext sizeof(time_t) bytes: time of last change, in seconds
 from epoch as returned by time
- next sizeof(long) bytes: current value of global counter
- end of file

As the file format is binary, we need a custom utility to initialize it.

・ロト ・ 同ト ・ ヨト ・ ヨト ・

POSIX locking — example (protocol)

```
#include <fcntl.h>
#include <string.h>
#include <time.h>
#include <unistd.h>
#include "helpers.h"
#define DB FILE "counter.data"
#define MAGIC "42"
#define MAGIC SIZ sizeof(MAGIC)
struct glob_id {
       time_t ts; /* last modification timestamp */
       long val; /* global counter value */
};
```

2012-2013 35 / 45

◆□▶ ◆□▶ ▲目▶ ▲目▶ 目 うのの

POSIX locking — example (library)

```
int glob_id_verify_magic(int fd) {
       char buf[16];
       struct flock lock;
                                   /* read lock */
       lock.l_type = F_RDLCK;
       lock.l_whence = SEEK_SET; /* abs. position */
                                /* from begin... */
       lock.l_start = 0;
       lock.l_len = MAGIC_SIZ; /* ... to magic's end */
       printf(" acquiring read lock...\n");
       if (fcntl(fd, F_SETLKW, &lock) < 0)</pre>
               err_sys("fcntl error");
       if (read(fd, buf, MAGIC_SIZ) != MAGIC_SIZ)
               err_sys("read error");
       lock.l_type = F_UNLCK;
       printf(" releasing read lock...\n");
       if (fcntl(fd, F_SETLK, &lock) < 0)</pre>
               err_sys("fcntl error");
       return (strncmp(buf, MAGIC, 16) == 0 ? 0 : -1);
```

POSIX locking — example (library) (cont.)

```
/* fcntl-uid-common.h */
```

< ∃ →

2012-2013

36 / 45

POSIX locking — example (DB init/reset)

```
#include "fcntl-uid-common.h"
int main(void) {
        int fd;
        struct flock lock:
        if ((fd = open(DB_FILE, O_WRONLY | O_CREAT | O_TRUNC,
                       S_{IRUSR} | S_{IWUSR} \rangle < 0
                err_sys("open error");
        lock.l_type = F_WRLCK;  /* write lock */
        lock.l_whence = SEEK_SET;  /* abs. position */
                                   /* from begin... */
        lock.l_start = 0;
        lock.l_len = 0;
                                    /* ...to EOF */
        printf("acquiring write lock...\n");
        if (fcntl(fd, F_SETLKW, &lock) < 0)</pre>
                err_sys("fcntl error");
        if (write(fd, MAGIC, MAGIC_SIZ) != MAGIC_SIZ
            || glob_id_write(fd, (long) 0) < 0)
                err_sys("write error");
        exit(EXIT_SUCCESS);
} /* fcntl-uid-reset.c */
                                             ▲□▶▲□▶▲□▶▲□▶ □ のQ@
Stefano Zacchiroli (Paris Diderot)
                             IPC: file locking
                                                       2012-2013 37 / 45
```

POSIX locking — example (client)

```
#include "fcntl-uid-common.h"
int main(void) {
        int fd;
        struct glob_id id;
        struct flock lock;
        if ((fd = open(DB_FILE, O_RDWR)) < 0)
                err_sys("open error");
        printf("checking magic number...n");
        if (glob_id_verify_magic(fd) < 0) {</pre>
                printf("invalid magic number: abort.\n");
                exit(EXIT_FAILURE);
        }
                                     /* write lock */
        lock.l_type = F_WRLCK;
        lock.l_whence = SEEK_SET;  /* abs. position */
        lock.l_start = MAGIC_SIZ;  /* from magicno... */
                                    /* ...to EOF */
        lock.l_len = 0;
        printf("acquiring write lock...\n");
        if (fcntl(fd, F_SETLKW, &lock) < 0)</pre>
                err_sys("fcntl error");
Stefano Zacchiroli (Paris Diderot)
                             IPC: file locking
                                                      2012-2013 38 / 45
```

POSIX locking — example (client) (cont.)

```
if (lseek(fd, MAGIC_SIZ, SEEK_SET) < 0)</pre>
                err_sys("lseek error");
        if (read(fd, &id, sizeof(struct glob_id))
            != sizeof(struct glob_id))
                err_sys("read error (too lazy to retry...)");
        printf("got id: %ld\n", id.val);
        sleep(5);
        if (lseek(fd, MAGIC_SIZ, SEEK_SET) < 0)</pre>
                err_sys("lseek error");
        glob_id_write(fd, id.val + 1);
        exit(EXIT_SUCCESS);
} /* fcntl-uid-get.c */
```

2012-2013 38 / 45

◆□▶ ◆□▶ ▲目▶ ▲目▶ 目 うのの

Demo

Notes:

- working with record-oriented files is painful!
 - ...and not very UNIX-y
- as expected:
 - different byte ranges can be locked independently
 - write locks are mutually exclusive
 - read locks block write locks
- locks are automatically released at process termination

POSIX locking — release and inheritance

POSIX locks are associated with both a process and an i-node. That is substantially different from flock locks. Some consequences:

- when a process terminates, all its locks are released
- a process can no longer lock himself out by opening a file twice, because the (pid, i-node) keys are the same

Inheritance

- fcntl locks are preserved through exec same PID
- fcntl locks are not inherited upon fork != pid

:-(

40 / 45

2012-2013

there is no way to atomically pass locks to children

Release

- when a process close a FD, all its fcntl locks on the corresponding file are released
 - there is no way to fool this (dup, dup2, etc.)
 - particularly bad for encapsulation in library code that need to hand out FDs

Stefano Zacchiroli (Paris Diderot)

Deadlock...

Consider two processes doing the following:

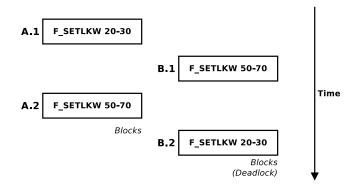
Process A Process B

A.1F_SETLKW on bytes 20-30B.1F_SETLKW on bytes 50-70A.2F_SETLKW on bytes 50-70B.2F_SETLKW on bytes 20-30

Which of the following action interleaving cause problem?

$$\begin{array}{c} \mathbf{A}.1 \rightarrow \mathbf{A}.2 \rightarrow \mathbf{B}.1 \rightarrow \mathbf{B}.2 \\ \mathbf{B}.1 \rightarrow \mathbf{B}.2 \rightarrow \mathbf{A}.1 \rightarrow \mathbf{A}.2 \\ \mathbf{B}.1 \rightarrow \mathbf{B}.1 \rightarrow \mathbf{B}.2 \rightarrow \mathbf{A}.2 \\ \mathbf{B}.1 \rightarrow \mathbf{A}.1 \rightarrow \mathbf{A}.2 \rightarrow \mathbf{B}.2 \\ \mathbf{B}.1 \rightarrow \mathbf{A}.1 \rightarrow \mathbf{A}.2 \rightarrow \mathbf{B}.2 \\ \mathbf{B}.1 \rightarrow \mathbf{A}.1 \rightarrow \mathbf{B}.2 \rightarrow \mathbf{A}.2 \\ \end{array}$$

Deadlock... (cont.)



Definition (Deadlock)

A deadlock is a situation in which a circular list of two or more processes are each waiting for the availability of a resource hold by the successor in the list. (and therefore nobody can obtain it)

Stefano Zacchiroli (Paris Diderot)

IPC: file locking

2012-2013 42 / 45

... and deadlock detection

Without assistance from the kernel, a deadlock will leave all involved processes blocked forever. Many techniques exist to deal with deadlocks, ranging from prevention, to avoidance and detection.

For POSIX locking, the kernel is capable of deadlock detection.

When a deadlock is detected, the kernel choose one fcntl call involved—arbitrarily, according to SUSv3—and make it fail with errno set to EDEADLK.

化白豆 化硼医化合医医化合医医二 医

Deadlock detection — example

```
#include <fcntl.h>
#include <unistd.h>
#include "helpers.h"
```

void lockabyte(const char *name, int fd, off_t offset) {
 struct flock lock;

| lock.l_type = F_WRLCK; |
|---|
| lock.l_start = offset; |
| lock.l_whence = SEEK_SET; |
| $lock.l_len = 1;$ |
| <pre>if (fcntl(fd, F_SETLKW, &lock) < 0) err_sys("fcntl error");</pre> |
| printf("%s: got the lock, byte %ld\n", name, offset); |

医下颌 医下口

Deadlock detection — example (cont.)

```
int main(void) {
        int fd;
        pid_t pid;
        if ((fd = creat("my-lock", S_IRUSR | S_IWUSR)) < 0)</pre>
                 err_sys("creat error");
        if (write(fd, "ab", 2) != 2)
                 err_sys("write error");
        if ((pid = fork()) < 0) {
                 err_sys("fork error");
        } else if (pid == 0) {
                                                    /* child */
                 lockabyte("child", fd, 0);
                 sleep(1);
                 lockabyte("child", fd, 1);
                                                    /* parent */
        } else {
                 lockabyte("parent", fd, 1);
                 sleep(1);
                 lockabyte("parent", fd, 0);
        exit(EXIT_SUCCESS);
} /* deadlock.c */
                                               医下颌 医下口
Stefano Zacchiroli (Paris Diderot)
                               IPC: file locking
                                                          2012-2013
                                                                    44 / 45
```

Deadlock detection — example (cont.)

Demo

Notes:

- as usual sleep(1) does not guarantee that the deadlock *will* occur; how can we *force* the deadlock to happen?
 - deadlocks are common causes of heisenbug
- on Linux, it is the most recent fcntl invocation that will fail; SUSv3 gives no such guarantee

lockf

SUSv3 offers a wrapper function to ease record locking:

#include <unistd.h>

int lockf(int fd, int cmd, off_t len);

Returns: 0 if OK, -1 on error

- 日本 - 4 日本 - 4 日本 - 日本

lockf locks a sequence of bytes of length len, starting at the current file offset. Locks can be requested with the cmd-s F_LOCK (blocking) and F_TLOCK (non-blocking, "T" for "try"), released with F_ULOCK, and tested with F_TEST.

Unfortunately, SUSv3 does not specify whether lockf is implemented in terms of fcntl and hence its possible interactions with fcntl.